# 60 cm, DUAL COMPARTMENT WINE CELLAR, 1T Model BUILT-IN

Fhaba

X-PRO<sup>®</sup> SERIE



#### FEATURES

- Made in Italy.
- Aisi 304 stainless steel body.
- Stainless steel interior finish
- Antibacterial stainless steel interior.
- Provent ventilation system encourages uniform distribution of cold air in all fridge compartments by laterally circulation air.
- Equilance: dual movemenet patented hinge with self balancing movement ensures stability and resistance.
- Optiview: multi LED light array (top and side interior) provides brilliant illumination to the entire interior.
- Smart touch TFT display
- Acoustic and visual signals
- Total no frost 100% automatic system
- Isulated variavle speed compressors manteins precision temperature control with low vibration.
- Sabbath mode
- Front and rear adjustable feet up to 25 mm.
- Three indipendent climatic zone.
- Deep capacity within a standard depth is achieved by a side mounted evaporators, wich leaves grater interior space.
- Full range of models and configurations (45, 60, 75 and 90 cm). Can easily be combined and configured with other Fhiaba fridge, freezer, wine cellar models to fit your kitchen needs.
- Triple-pane, bronzed glass door guarantees maximun protection from harmful UV light rays.
- Soft close mechanisms on every oak wine rack.
- Humidity control
- Ambra light LED: not interact at the molecular level with the wine and not contains ultraviolet rays.

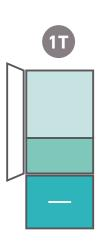


GENERAL PROPERTIES		
Reversible door	NO	
Equilance	YES	
SoftClosing Runner	YES	
Low vibration	YES	
Optieview (LED light spots)	YES	
Shelves	9	
Slide-out shelves	YES	
Type of shelves	WOOD	
Door Bins		
Fridge drawers type		
Fresco/LowTemp Drawers		
Bottom drawers	1	
Full Extension shelves 90° door opening	YES	
Full Extension drawers 90° door opening	NO	
Defrost Process	AUTOMATIC	
Ice maker with water filter	NO	
Door Open Alarms	YES	
Humidity control	YES	
Active carbon filter	YES	
Air filter control	NO	
Shopping Fridge	NO	
Shopping Freezer	NO	
Power Failure Function	YES	

**PRODUCT DETAIL** 

#### 60 cm, DUAL COMPARTMENT WINE CELLAR, 1T Model BUILT-IN X-PRO® SERIE





## 1D | 1BD | 3M

D = door BD = drawer M = separate microclimates

CAPACITY	
Volume Compartment 1 (L)	147
Volume Compartment 2 (L)	76
Volume Compartment 3 (L)	77
Total Net Volume (L)	300
Total Gross Volume (L)	315
Compartment 1 / Upper wine cellar capacity (bottles)	36
Compartment 2 / Lower wine cellar capacity (bottles)	18
Compartment 3 / Bottom wine cellar capacity (bottles)	-

#### TECHNICAL DETAILS

Absorbed power (W)		
Total absorbed current (A)	1.8	
Voltage (V)	220-240V	
Frequency (Hz)	50-60 Hz	
Power Cord Length (mm)	2	
Plug Type	Schuko 16A	
Climatic class	SN/T	
Noise level (dB)	41	
Refrigerant (gas)	R600a	
Water connection / female attachment	-	

EFFICIENCY		
New Energy Label class	G	
Energy consumption (kWh/year)	169	
DIMENSIONS & WEIGHT		
Height of the product (closed weels) (mm)	2120	
Adjustable feet height (mm)	25	
Width of the product (mm)	599	
Depth of Product without handle (mm)	635	
Wall cavity height (mm)	2134	
Wall cavity width (mm)	600	
Wall cavity depth (mm)	650	
Net Weight (kg)	162	
Gross Weight (kg)	182	
TEMPERATURE RANGES		
Climatic compartments	3	
Compartment 1 / Upper temperature (°C)	from 4 to 18	
Compartment 2 / Middle temperature (°C)	from 4 to 18	
Low temp zone	NO	
Compartment 3 / Low temperature (°C)	from 4 to 18	
Dual zone	NO	

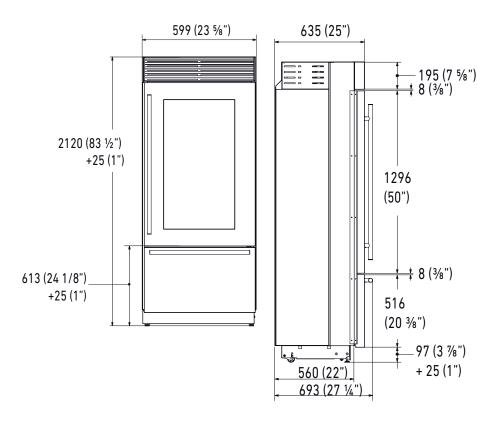
### 60 cm, DUAL COMPARTMENT WINE CELLAR, 1T Model **BUILT-IN X-PRO® SERIE**

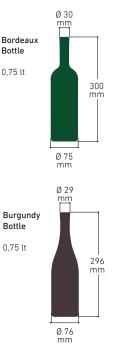


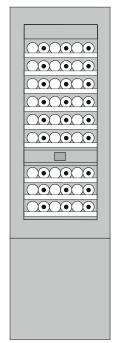
# PRODUCT SPECIFICATIONS AND DIMENSIONS

**FRONT VIEW** 

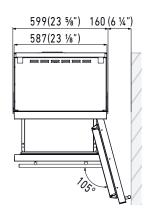
**SIDE VIEW** 



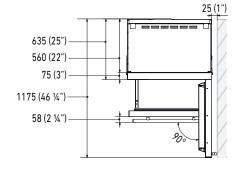




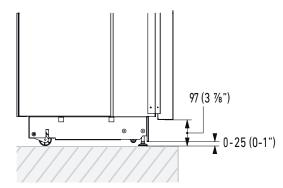
**TOP VIEW,** HINGE 105°



**TOP VIEW.** HINGE 90°



**PLINTH SIZE** 







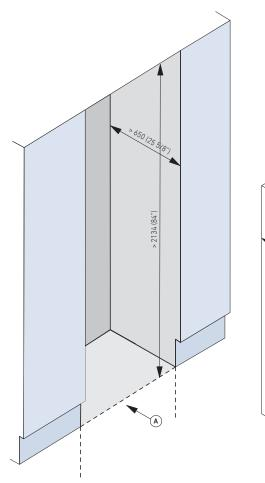
Based on the adjustment of the feet and the height of the panel from the floor, the customer defines the perforated plinth to be installed on the equipment.

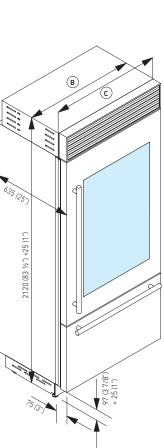
60 cm, DUAL COMPARTMENT WINE CELLAR, 1T Model **BUILT-IN** 

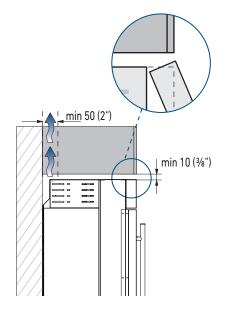


# **X-PRO® SERIE**

# NICHE SPECIFICATIONS AND DIMENSIONS

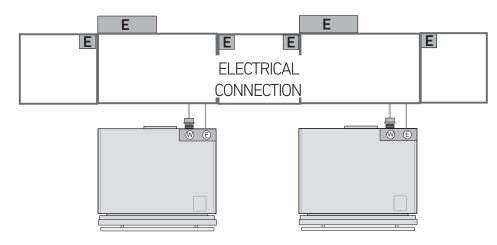






TECHNICAL DATA	
Niche Width <b>A</b> (mm)	600
Unit Width <b>B</b> (mm)	587
Unit Width with lateral frames ${f C}$ (mm)	599

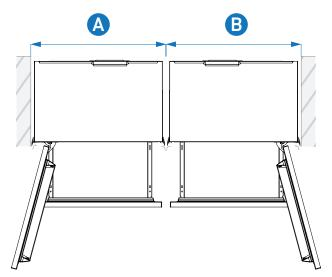
### **Electrical and Water connection**



Filaba

60 cm, DUAL COMPARTMENT WINE CELLAR, 1T Model BUILT-IN X-PRO® SERIE INSTALLATION INFORMATION

#### Niche dimensions for combined installation



			А		
	unit size	45	60	75	90
	45	90 cm	105 cm	120 cm	135 cm
В	60	105 cm	120 cm	135 cm	150 cm
	75	120 cm	135 cm	150 cm	165 cm
	90	135 cm	150 cm	165 cm	180 cm

#### ACCESSORIES

- Stainless steel sides panels
- Glass door
- Joining kit
- X-Pro top grille kit
- Extra lenght anti-tipping kit
- Anticondensation kit
- Cleaning kit
- Active carbon filter
- FLD Fhiaba Link Device
- Painting
- 90° Door stop
- Wine kit
- Cheese drawer



For installation specifications, please consult with Fhiaba. For optimum installation, we recommend using the actual product as the best guide.

#### • Set of knives

- Bottle trap
- Sigar drawer
- Beverage drawer
- Beverage shelf
- Beverage removable shelf
- Chocolate kit

